



#### Bank of China Hungary Presents: A Full Spectrum of RMB Services and Products

Budapest Renminbi Initiative 2016 May 25<sup>th</sup>



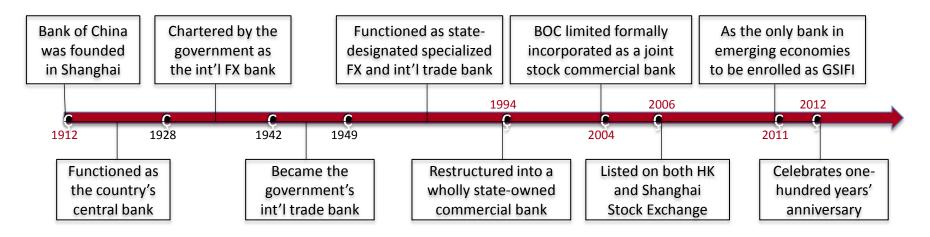




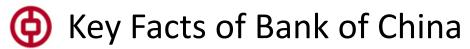
#### **3** RMB Services and Products by BOC for the Local Market

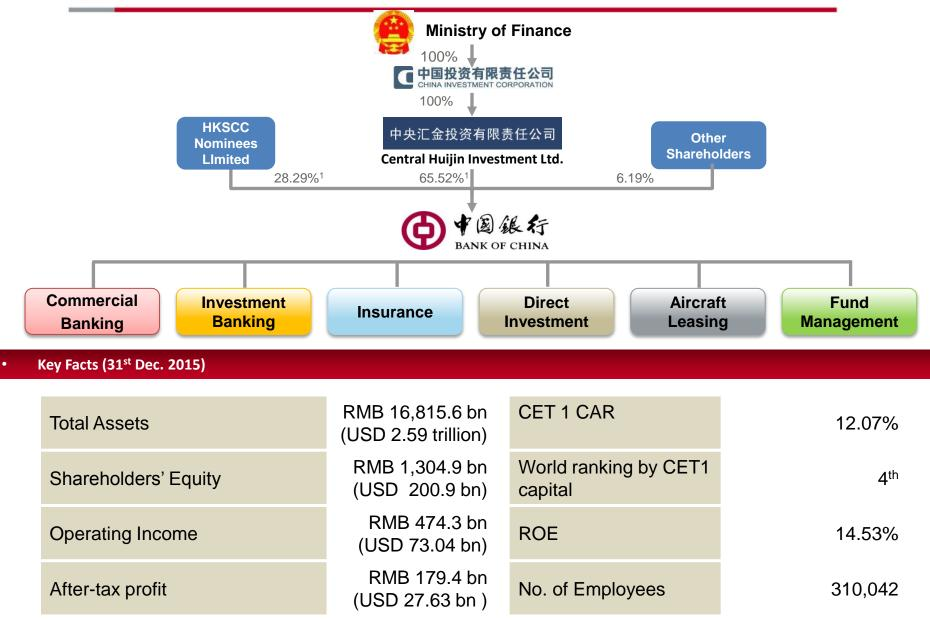


### One Hundred Years of History and Honors



	Awards a	nd Honors	
THE ASIAN BANKER	<ul> <li>2011-2015: Best RMB Clearing Bank in Asia Pacific</li> <li>2014: Best Capital Management Project in China</li> <li>2014: Best Cash Management Bank in Hong Kong</li> <li>2010, 2015: Dest Trade Sizence Parkin China</li> </ul>	SURUMININT S	<ul> <li>2012 &amp; 2013,2015: Best Domestic Cash Manager in China</li> <li>2013: Best Private Bank in China</li> </ul>
	<ul> <li>2012- 2015: Best Trade Finance Bank in China</li> </ul>	tradefinance	2013 & 2014: Best Trade Bank in China
GIOBAL FINANCE	<ul> <li>2014: Best Cross-border RMB Bank in China</li> <li>2014: Best Foreign Exchange Provider in China</li> <li>2014-2015: Best Supply Chain Finance Provider in China</li> <li>2014-2015: Best Trade Finance Bank in China</li> </ul>	FinanceAsia	<ul> <li>2014&amp;2015: Most Professional Investment Grade Financial Institution Borrower in Asia</li> <li>2012: Private Bank Country Awards in China</li> <li>2015: Best Investor Relations</li> </ul>
	♦ 2015: Best Debt Bank in China	Directors&Boards	<ul> <li>Golden Prize of Round Table for Excellent Board of Directors</li> </ul>





## Oredit Ratings with Peers

Moody's (M)	Aa3	A1	A2	A3	Baa1	Baa2		Changes July 2007	Since
Fitch (F)/S&P (S)	AA-	A+	Α	A-	BBB+	BBB	Moody's	S&P	Fitch
Bank of China		М	S/F				-	2	1
Bank of America			F		M/S		6	4	3
Citigroup			F	S	М		1	4	4
Credit Suisse			F		S	М	-	3	2
Deutsche Bank			м	F			5	2	2
HSBC	F		S	М			N/A	2	1
JP Morgan		F	S	М			4	2	Ţ
Societe Generale			M/S/F				4	3	3
Standard Chartered PLC	М	F		S			N/A	1	1
UBS		М	S/F				<b>1</b> 5-	4	4
Wells Fargo & Co	F		M/S				4	3	1

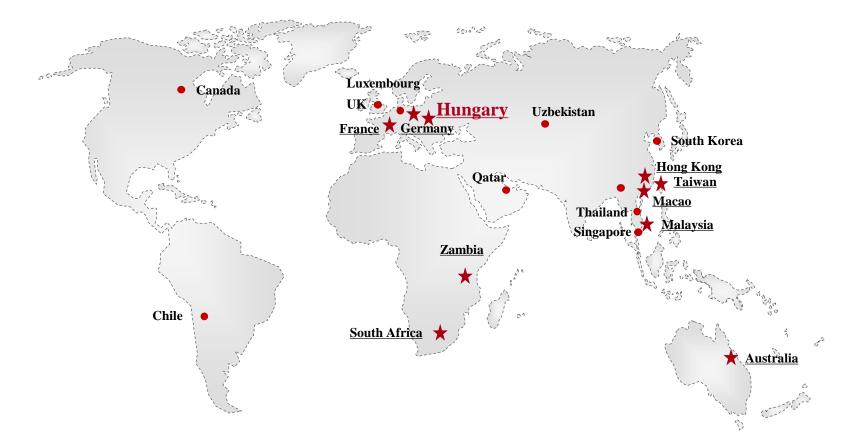
### Most Internationalized Bank in China



- Widest international presence covering 46 countries / regions
- More than 600 overseas branches covering worldwide major financial centers
- 1600 correspondent banking relationships in 190 different countries and regions
- Overseas assets reach USD 744 bn accounting for 28.73% of BOC's total assets and making 23.64% profit contribution

### Global RMB Clearing Network

□ Bank of China has the world's largest clearing network for RMB



★ PBOC has designated 20 overseas RMB clearing banks, **BOC has 10 of them**.

 In places where Bank of China is not an officially appointed clearing bank, the Bank in most occasions still holds the largest market share in RMB clearing

### Leading Position in RMB Clearing and settlement

Bank of China clears more cross-border payments, maintains more on-shore correspondent accounts and more off-shore RMB clearing accounts than any other service provider in the world.

RMB Cross-border Clearing & Settlement (as of the end of 2015)

Clearing: 331trillion (global market leader with share of 39%)
 Settlement: 5.4 trillion (global market leader with share of 25%)

\_ \_ \_ \_ \_ \_ \_ \_ \_ \_ \_ \_ \_ \_ \_ \_ \_ \_

RMB Clearing Accounts (as of the end of June, 2015)

Offshore RMB Clearing Bank (as of the end of 2015) 1411 overseas RMB clearing accounts for financial institutions
 418 on-shore RMB correspondent clearing accounts

 PBOC-appointed RMB clearing banks in Hong Kong, Macao, Taiwan, Germany, France, Australia, Malaysia, Hungary, South Africa and Zambia. Designated RMB Market Maker in Russia
 "RMB Business Clearing Award in Asia-Pacific Region" from Asian Banker for six consecutive years from 2010 to 2015

### Leading Position in On/Off-shore RMB Bond Market

Panda Bond Issuance (2015)			CNH Benchmark Issue 2013 to 2015			G3 Currency Issue for CN Issuers (2015)		
Book Runner	Rankings	%	Book Runner	Rankings	%	Book Runner	Rankings	%
Bank of China	1	55.46%	HSBC	1	10.75%	Bank of China	1	9.78%
Bank of Communications	2	8.04%	Standard Chartered	2	7.31%	HSBC	2	9.38%
HSBC	2	8.04%	Bank of China	3	6.99%	Deutsche Bank	3	7.17%
Standard Chartered	4	8.04%	Deutsche Bank	4	5.33%	Citi	4	6.85%
Citic Securities	5	7.93%	BNP	5	4.72%	JP Morgan	5	6.22%
Goldman Sachs	6	5.16%	Citi	6	4.34%	Goldman Sachs	6	6.17%
Citi	6	5.16%	Credit Agricole CIB	7	3.61%	ICBC	7	5.86%
China Merchants Bank	8	2.17%	BofA Merrill Lynch	8	3.10%	Morgan Stanley	8	4.49%
UNDERWROTE ALL INV	<ul> <li>BOC IS THE ONLY UNDERWRITER WHO UNDERWROTE ALL INVESTMENT GRADE</li> </ul>			9	2.94%	Standard Chartered	9	4.38%
SOVEREIGN AND QUASI-SOVEREIGN RMB BOND 10 Source: Bloomberg, Wind		ICBC	10	2.84%	BNP	10	3.29%	

dated Dec 31. 2015

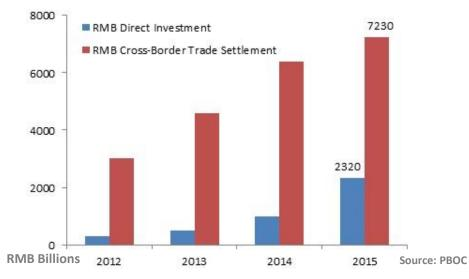
#### 2 Internationalization of RMB: Status Quo & Highlights

### Internationalization of RMB – Payment & Settlement

#### World Payments Currency Ranking & Market Share %

Jan 2014		Novemb	ber 2015
USD #1	38.75%	6 USD #1	42.689
EUR #2	33.52%	EUR #2	2 29.50%
GBP #3	9.37%	GBP #3	3 8.88%
JPY #4	2.50%	JPY #4	4 2.68%
CAD #5	1.80%	CNY #5	5 2.28%
AUD #6	1.75%	AUD #6	6 1.77%
CNY #7	1.39%	CAD #7	7 1.70%
CHF #8	1.38%	CHF #8	8 1.54%
HKD #9	1.09%	HKD #9	9 1.17%
THB #10	0.98%	THB #10	0.98%
SEK #11	0.97%	SGD #1	0.92%
SGD #12	0.88%	SEK #1	2 0.86%
NOK #13	0.80%	NOK #13	3 0.76%
DKK #14	0.60%	PLN #14	4 0.50%
PLN #15	0.58%	DKK #1	5 0.47%
ZAR #16	0.40%	ZAR #10	6 0.43%
RUB #17	0.40%	NZD #17	0.34%
MXN #18	0.39%	MXN #18	8 0.34%
NZD #19	0.35%	TRY #1	0.25%
TRY #20	0.34%	CLP #20	0 0.21% Source: SWIFT Watch

#### **RMB Cross-Border Trade Settlement and RMB Direct Investment**



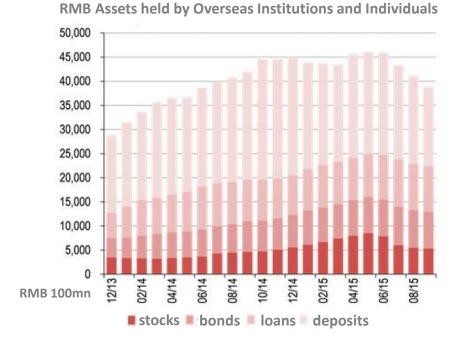
#### RMB ranks as the world's 5<sup>th</sup> largest payment currency with its market share rising steadily

- Market share of RMB as the payment currency: Dec.2015: 2.31%
- Market share of the mainly used payment currencies USD: 41.40%; EUR: 31.47%; GBP: 8.78%; JPY: 3.16%
- The use of RMB in the Middle East rises quickly

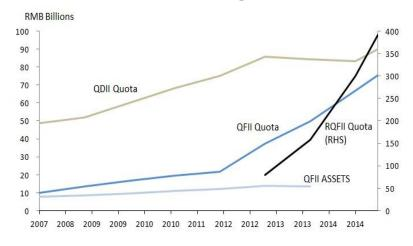
#### Cross-Border RMB trade Settlement grows steadily but investment grows rapidly in 2015

- RMB cross-border trade settlement amounted to 7.23 trillion yuan, increased by 10% YOY
- RMB direct investment reached 2.32 trillion yuan, increased by 121% YOY
- RMB FDI totaled 1.59 trillion yuan, increased by 84.1% and ODI reached 736.2 billion yuan, increased by 294.6% YOY

### Internationalization of RMB – Cross-Border Investment



Quotas for QFII, RQFII and QDII Programs, Total Assets of QFII



#### **Outflow Channels**

- RMB ODI
- RQDII
- Overseas RMB loans
- Panda bond (On shore RMB bond)
- Clearing Bank RMB lending

#### **Inflow Channels**

- RMB FDI
- RQFII
- Investment in China's interbank bond market by all types of overseas qualified institutions
- Dim Sum Bond(offshore RMB bond)
- Overseas RMB financing in Free Trade Zone institutions

#### **Two-Way Flow Channels**

- Two-way cross-border RMB funds pool
- Shanghai-Hong Kong Stock Connect

Source: SIFL, PIIE, WIND, PBOC, CSRC, CCDC, SHCH, CSDC, SAFE

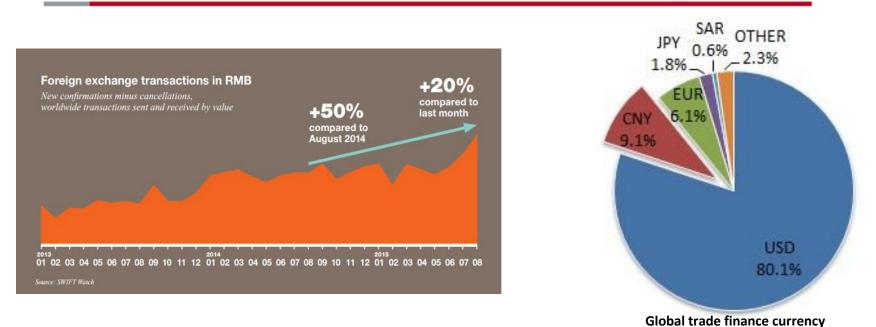
### Internationalization of RMB – Offshore Investment



#### RMB offshore markets witnessed sound development despite market volatility and Forex rate depreciation

- The overall offshore RMB deposit volume has shrunk a little due to the fluctuation of RMB, with the major RMB offshore centers' volume estimated at 1.5 trillion yuan
- The issuance of RMB international bonds and notes reached16.9 billion USD and the outstanding amount reached 98.4 billion USD in 2015 with double-digit increase.
- In October 2015, PBOC, China's central bank, launched its first offshore renminbi bonds in London, raising 5 billion Yuan. This is the first Chinese government bond outside of China, aiming to provide high quality offshore RMB investment product and promote RMB as a global reserve currency.

#### Internationalization of RMB – FX Transaction & Trade Finance



#### RMB foreign exchange transaction grows quickly in the last 5 years

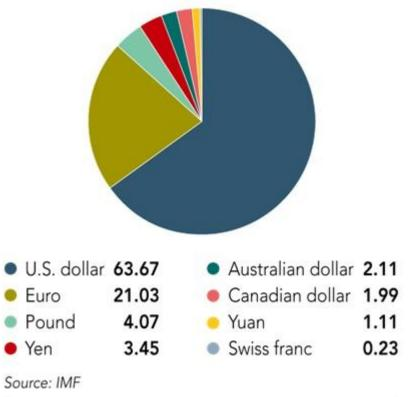
- By the end of the 3<sup>rd</sup> quarter of 2015, the volume of global FX increased 2%, during this same period RMB FX grew approximately 40%, accounting for nearly 4.25% of the global market
- The world's 6th currency in FX trading (approximately 2.8%)

#### RMB ranks the 2<sup>nd</sup> most used currency in global trade finance

• In the field of traditional trade finance instruments, RMB becomes the second most used currency with a 9.1% share

### Internationalization of RMB – Global Reserve Currency

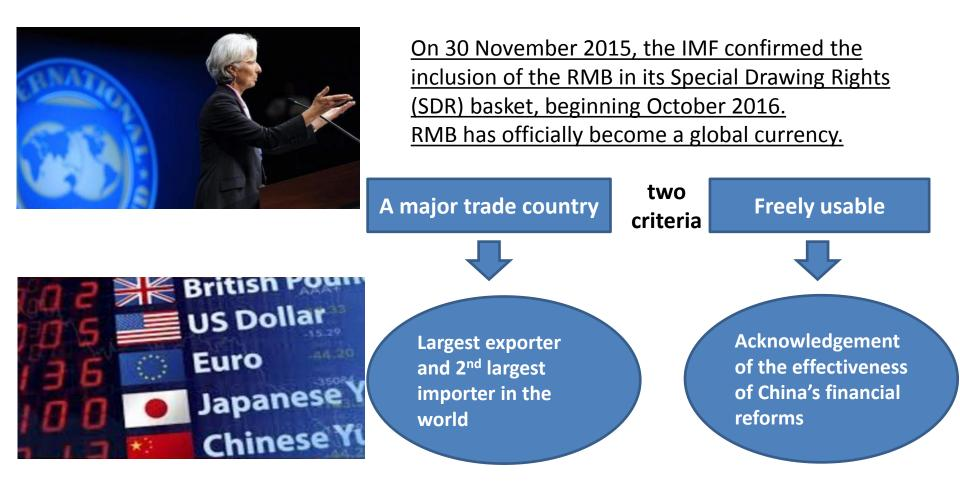
# Composition of foreign exchange reserves at central banks at end of 2014 (*in percent*)



## Further development of RMB as the global reserve currency

- RMB has a global share of 1.11% as foreign exchange reserve by the central banks according to IMF
- RMB ranks 7th in the world as an official reserve currency
- According to People's bank of China, the overseas central banks/monetary authorities have held 666.7 billion Yuan of RMB asset by the end of 2015





RMB's inclusion in the SDR will help to keep the currency's internationalization on track and further accelerate China's financial liberalization.

## Highlights: RMB in SDR— a Milestone



### \varTheta Highlights: RMB Bond — Onshore Market

#### China Onshore Bond Market is open to Global Investors and Issuers

On the investment side, People's Bank of China (central bank) has made the announcement to welcome and invite all qualified global institutional investors to make direct investment into all categories of RMB bonds traded on the Inter-bank Bond Market ("CIBM").

On the funding side, all qualified global corporation, financial institutions and sovereign entities are allowed and encouraged to raise RMB through debt offering ("Panda Bond") in the on-shore market.

- □ The Chinese bond market is huge: 46 trillion Yuan in 2015
- □ The liquidity is excellent: trading volume 580 trillion Yuan
- □ The funding can be used both onshore and offshore
- □ Establish superior market image and gain good reputation
- □ The market yield is decreasing which makes it cost-effective



#### **3 RMB services and products by BOC for the Local Market**

## ORMB Service Network in the CEE region

Bank of China Hungary was appointed by People's Bank of China as the official RMB clearing bank in Hungary and CEE region on Jun. 25<sup>th</sup>, 2015.



Bank of China Hungary

Official launching ceremony was held on Oct. 2nd, 2015. Orbán Viktor, Prime Minister of Hungary and Tian Guoli, Chairman of Bank of China attended the unveiling ceremony.



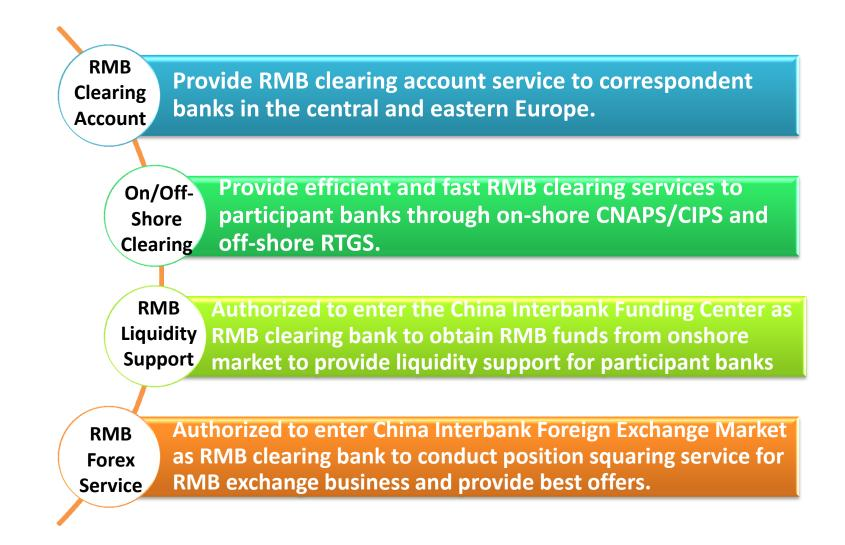
The sound network shows commitment to this region and the capability to provide better service and products



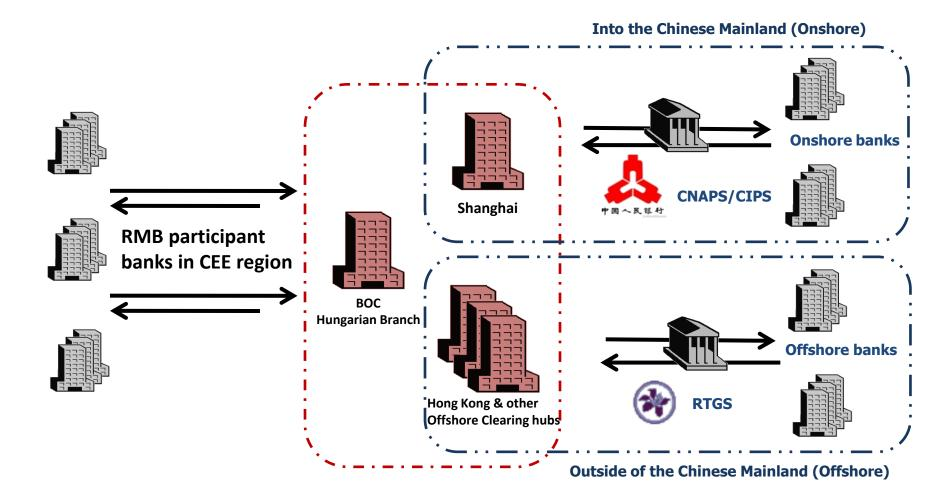
Bank of China (Hungary) Close Ltd Prague Branch

Bank of China (Hungary) Close Ltd Vienna Branch

### BMB Clearing: Full Range of Services



### ORMB Clearing: High-efficient on/off-shore transaction



## ORMB Clearing: High-efficient on/off-shore transaction

Cut-off-time limits of clearing bank to participation banks for payment instructions:

- Onshore(into Mainland China) T-1
  - STP PYMT instructions:
    - 16:00 (Budapest Time)
  - NSTP PYMT instructions:
    - 15:30 (Budapest Time)
- Offshore T=0
  - STP PYMT instructions:
    - 15:00 (Budapest Time)
  - NSTP PYMT instructions:
    - 14:30 (Budapest Time)



## ORMB Clearing: Low Service Charge

Type of Charge	Item	Standard Rate	Special Rate for Participant Bank	
Account Administration	Account Maintenance	RMB 1,000.00 (monthly)	Waived until 31 December 2017*	
Fees	Posting	RMB 25.00 (per post)	Waived	
	MT103	tbc, RMB 200 per payment transfer	Waived until 31 December 2017*	
	Amendment of Payment Instruction by Participant Bank	RMB 200.00 per payment transfer	Waived **	
Payment Service Fees	Cancellation of Payment Instruction by Participant Bank	RMB 200.00 per payment transfer	Waived **	
	SWIFT Inquiry	RMB 200.00 per payment transfer	Waived **	
	MT950 Report	RMB 1,000.00 monthly	Waived	
	Interest Statement	RMB 10.00 monthly	Waived	

\*These fees are waived at least until 31 December, 2017. The Clearing Bank will inform the participant Banks about the introduction of these fees at least six months in advance.

\*\*Third party charges will be passed on.

## ORMB Investment: Settlement and Agency Services

#### **China Onshore Markets**

**Equity Investment** 

(Stock Exchange A Share)

Programs

**QFII/RQFII** (CSRC Administrated)

**BOC Services & Expertise** 

Market Entry Application Local Custodian Brokerage Investment Advisory

#### **Bond Investment**

(China Inter-bank Bond Market)

#### **Qualified Institution Investors**

(PBOC Administrated) QFII/RQFII

(CSRC Administrated)

Market Entry Registration

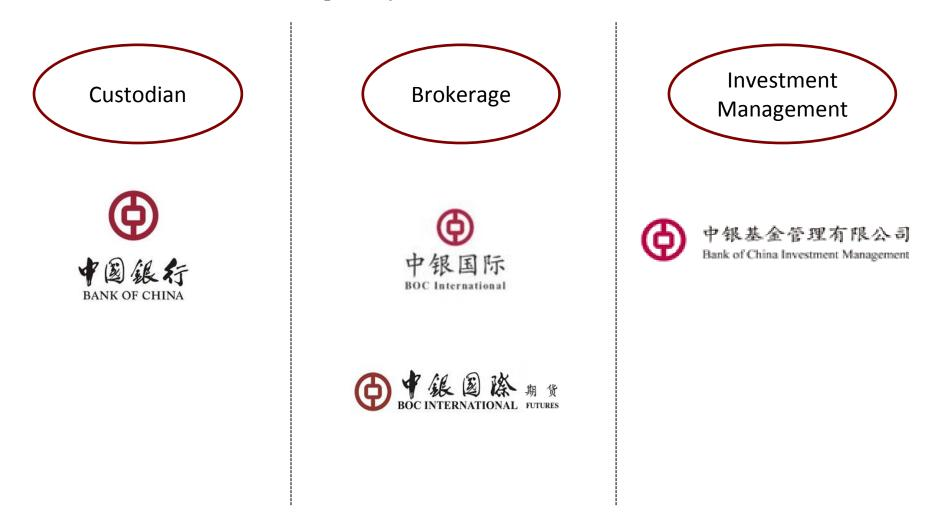
Local Custodian

**Settlement Agent** 

**Investment Advisory** 

### ORMB Investment: Settlement and Agency Services

Bank of China is the only franchise in China that has the full coverage of securities and investment service capability.



### RMB Funding: Panda Bond Issuance

- Panda Bond is a RMB-denominated bond issued by foreign institutions in China's Bond Market.
- Different type of Issuer, the authorities and issuance requirements are different.
  - > Panda Bond issued by Sovereign Institutions is supervised by PBOC&NAMFII.
  - > Panda Bond issued by financial institutions is supervised by PBOC.
  - > Panda Bond issued by corporate is supervised by NAFMII.
  - International Development Institutions can file issuance application with Ministry of Finance, which shall ,upon its examination and approval of such application in conjunction with the PBOC,NDRC,CSRC,SAFE and other regulators, report it to the State Council.

2005	2006	2009	2013	2014	2015	2016
The first two Panda bonds were issued by IFC and ADB on the same date in October, with size of RMB 1.13 billion and 1 billion respectively.	IFC issued RMB 870 million panda bond.	ADB issued RMB 1 billion Panda bond to support clean energy projects in China.	Daimler AG registered RMB 5 billion, with Bank of China as the sole lead underwriter	Daimler AG, as the first corporate issuer, issued RMB 500 million panda bond and the second RMB 1 billion Panda bond.	<ul> <li>Bank of China (Hong Kong) issued the first 1 billion financial panda bond in September</li> <li>HSBC(HK) thereafter issued 1 billion financial panda bond.</li> <li>Daimler AG issued its 5 billion RMB Panda bond.</li> <li>China Merchants(HK) publicly issued the first 500 million panda bond.</li> <li>Standard Chartered Bank issued 1 billion RMB Panda bond.</li> <li>Republic of Korea issued 3 billion RMB Panda bond.</li> </ul>	BC Province successfully issued RMB 3 billion Panda bond.

### RMB Funding: Panda Bond Issuance

#### Bank of China is among the leading underwriters in Chinese interbank bond market.

#### **Main Services and Expertise**

- Regulatory Registration
- Documentation
- Underwriting
- Distribution

#### **Core Strengths**

- Experienced global team and industry expertise offer top services to clients all over the world;
- Close connection with Authorities;
- Play key roles in Chinese bond market as underwriter, investor and market maker.

#### Achievements in Bond Market

- First Underwriters of Commercial Paper (May, 2005)
- First Underwriters of medium term notes (May, 2008)
- First Underwriters of Private Placement Note (Apr, 2011)
- BOC is also leading underwriter in offshore RMB bond market.

Experienced with all existing types of Panda bonds

International Development Institutions("IDI")	•	BOC Group helped Asian Development Bank issue 1 billion Yuan Panda bonds.
The First Financial Institution's Panda Bond	•	BOC, as the sole lead underwriter and book- runner, helped Bank of China (Hong Kong) issue 1 billion Yuan Panda bonds.
The First Corporate's Panda Bond	•	BOC, as the sole lead underwriter and book- runner, helped Daimler AG issue 4.5 billion Yuan Panda bonds.
The Sovereign Institution's Panda Bond	•	BOC, as the lead underwriter and book- runner, helped BC Province issue 3 billion Yuan Panda bond.

### BMB Services and Products in the Local Market

Sovereign Institutions	<ul> <li>RMB investment agency and advisory service in the Chinese bond/equity market for those central banks with RMB reserve</li> <li>RMB bond issuance service for the debt-management department of the government to help raise capital and gain influence.</li> </ul>
Corporate Clients	<ul> <li>RMB account, settlement, payment and remittance service</li> <li>RMB loans and term deposit</li> <li>RMB cross-border security financing, both directions are feasible</li> <li>RMB trade finance, like negotiated payment or financing business</li> <li>RMB- and China-related business opportunity matchmaking service</li> </ul>
FI Clients	<ul> <li>RMB clearing service. For our service users we will organize a RMB special training program in China</li> <li>RMB MM trading, such as RMB Spot/Forward/Swap can be traded at better offer due to the official clearing bank authorization*</li> <li>RMB special credit facility. We offer a certain credit limit in RMB MM trading, account overdraft and inter-bank lending.</li> <li>RMB negotiated term deposit and long term RMB lending.</li> <li>RMB investment agency service and on/off-shore Bond issuance service</li> </ul>
Individual Clients	<ul> <li>RMB/Forint (other CEE currency) cash exchange service, which will facilitate the consumption of Chinese travelers in the region</li> <li>RMB/Forint(other CEE currency) dual currency debit card, which will provide convenience to the frequent China-CEE traveling business people * *some business is under progress</li> </ul>



# Thank you!





The securities and financial products described in this presentation and any associated material (collectively, the "Material") provided by Bank of China Limited ("BOC Ltd"), its subsidiaries, affiliates or group companies (collectively, "BOC group"), may not be relevant to all persons in all geographic locations. Only persons who are permitted by applicable law may possess the information and/or accept the securities and products described in the Material. Persons accessing these pages are required to ensure that they are aware of and will observe all relevant restrictions that may apply to them and are responsible for satisfying themselves that they may do so under relevant laws.

The information contained in the Material is for general reference only and is provided on an "as is" basis without warranty of any kind and may be changed at any time without prior notice.

The securities or financial products referred to in the Material may not be offered or sold, directly or indirectly, and neither the Material nor or any offering material relating to such securities or financial products may be distributed or published in or from any such jurisdiction except under circumstances that will result in compliance with all applicable laws of any such jurisdiction.

These pages should not be regarded as an offer, solicitation or recommendation to buy, sell, subscribe to or invest in any securities and financial products or investments in any jurisdiction to any person to whom it is unlawful to make such an invitation or solicitation in such jurisdictions.

People reading the Material should consult their own professional advisers before making any investment in or decision to purchase any securities or financial products. It is not possible for the Material to disclose all of the risks and other significant aspects associated with the securities and products described herein. No person should deal in any such securities or financial products unless that person understands the nature of the relevant transaction and the extent of that person's exposure to potential loss. Each prospective investor should consider carefully whether the securities and products are suitable for it in the light of its circumstances and financial position. BOC Ltd strongly recommends that prospective investors should therefore consult their own legal, tax, accountancy and other professional advisers to assist them in determining the suitability of any securities and products.

The securities and financial products referred to in the Material, have not been and will not be registered under the U.S. Securities Act of 1933, as amended (the "Act"). The securities and products may not be at any time offered, sold, transferred, delivered, exchanged, exercised or redeemed within the United States or to, or for the account or benefit of, any U.S. person (as defined in the Act or the U.S. Internal Revenue Code of 1986, as amended).



To the extent that any information in the Material is identified as being indicative, you should note that such information is reflective of the terms as of the specified date and is based on current assumptions and market conditions under which BOC Group believes an issuance might be carried out or a product offered. No assurance can be given that such an issuance could in fact be executed and no specific issuer is obligated to make such an issue or offer. Although the information in the Material has been prepared in good faith from sources believed to be reliable, BOC Group does not represent or warrant its accuracy, truthfulness and completeness. All estimates and opinions included in the Material constitute BOC Ltd judgment as of the date of the Material and may be subject to change without notice. At any time, member(s) of the BOC Group may act as distributor or market maker or otherwise be long or short of or have a financial interest in transactions described in the Material or the underlying securities.

To the extent permitted by applicable law, BOC Group disclaims liability for any error, omission or inaccuracy in the Material and shall not be responsible for any loss or damages that are incidental to or resulting from any use or reliance on the Material including any opinions expressed herein. The securities and financial products described in the Material are neither endorsed, issued, sold nor promoted by The Stock Exchange of Hong Kong Limited. All liability of The Stock Exchange of Hong Kong Limited is excluded.

Members of the BOC Group may enter into discount, commission or other fee arrangements with brokers and/or any of its affiliates with respect to the primary or secondary market of products described in the Material or enter into arrangements where they will agree to pay commission to certain brokers on transactions in particular products on behalf of clients of the relevant brokers. Prospective investors should therefore make enquiries with their respective brokers as to the terms and/or existence of any such commission arrangements and note that any brokers with whom a member of the BOC Group has a commission arrangement with does not and cannot be expected to deal exclusively in BOC Ltd products.

In purchasing the products or availing yourself of the services described in the Material, you are deemed to represent that you have made your investment and trading decisions (including decisions with regard to the suitability of the securities and products) based upon your own judgment and not in reliance upon any view expressed by us and that you fully understand all the risks involved and are capable of assuming and willing to assume such risks.

The Material is being distributed only to, and is directed only at, persons who are (i) outside the United Kingdom, or (ii) investment professionals falling within Article 19(5) of the Financial Services and Markets Act 2000 (Financial Promotion) Order 2005, as amended (the "Order"), or (iii) high net worth entities or other persons falling within Article 49(2)(a) to (d) of the Order (all such persons together being referred to as "relevant persons"). The securities or financial products referred to in the Material are only available to, and any invitation, offer or agreement to subscribe, purchase or otherwise acquire such securities or products will be made to or engaged in only with, relevant persons. Any person who is not a relevant person should not act or rely on the Material or any of its contents. The Material is being communicated to persons in the United Kingdom by Bank of China Limited and has not been approved for the purposes of Section 21 of the Financial Services and Markets Act 2000 by a person authorised for the purposes of such Act.



Bank of China Limited (which is authorised by the Financial Services Authority Limited in the United Kingdom) is acting, in relation to any invitation, offer or agreement to subscribe, purchase or otherwise acquire the securities or financial products described in the Material, on its own account and/or for issuers of such securities or financial products and no-one else and will not regard any other person (whether or not a recipient of the Material or other information) as its client in relation to any such invitation, offer or agreement and will not be responsible to any such other person for providing the protections afforded to clients of Bank of China Limited or for providing any advice in relation to any such invitation, offer or agreement.

The securities or financial products described in the Material have not been and will not be offered in any member state of the European Economic Area (an "EEA State") except in circumstances which do not require the publication by the issuer of such securities or financial products, or by BOC group, of a prospectus pursuant to the requirements of Directive 2003/71/EC of the European Parliament and the Council, as amended by Directive 2010/73/EU and otherwise (the "Prospectus Directive") and as implemented in such EEA State and, accordingly, such securities or financial products will not be offered or sold to any persons in any EEA State otherwise than by way of an offer addressed (i) solely to qualified investors (as defined in the Prospectus Directive, to the extent implemented in such EEA State); and/or (ii) to fewer than 100 or, if the EEA State has implemented the relevant provision of Directive 2010/73/EU, 150, natural or legal persons (other than qualified investors, as so defined) or (iii) in any other circumstances falling within Article 3(2) of the Prospectus Directive, to the extent implemented in such EEA State).

This Material is protected by copyright. No part of it may be modified, reproduced, transmitted and distributed in any format for commercial or public use without BOC Ltd's prior written consent.

\* If the presentation materials fall within the definition of "investment research" under Paragraph 16.2 (f) of SFC's Code of Conduct for Persons Licensed by or Registered with the Securities and Futures Commission, then we have to make disclosure in the form set out in "Disclosure for Research Report and Presentation". "Investment research" includes documentation containing any of the following: (i) result of investment analysis of securities; (ii) investment analysis of factors likely to influence the future performance of securities, not including any analysis on macroeconomic or strategic issue; or (iii) advice or recommendation based on any of the foregoing result or investment analysis.